

THANKSGIVING ACTIVITY PACK

Thank you so much for downloading this file. Inside you will find various activities for children to complete all based on the Thanksgiving theme: word scrambles, sudoku puzzles, mazes, and more.

I hope that you enjoy using this product in your home or classroom as we have in ours. Please feel free to email me if you have any questions at homeschoolcreations@gmail.com.

YOU MAY	YOU MAY NOT				
use this file in your home or classroom.	send this file to a friend or give it to another.				
use this product as it has been created.	alter or modify any part of this product.				
share a link directly to the blog post or TPT store page for this product.	link directly to the product PDF file on your website, school site, or other forums.				
use this product for your own children or classroom.	offer this product for free or for sale on ANY other site.				

Love this product? I'd love for you to leave feedback in my TPT store.


© 2018 Homeschool Creations



homeschoolcreations.net

Clip art used with permission from Dancing Crayons, Zip-A-Dee-Doo-Dah Designs, and Stockberry Studio,





THANKSGIVING SCRAMBLE

WORD SCRAMBLE

Unscramble the letters to find the Thanksgiving words.

turkey

pilgrim

stuffing gobble


pumpkin

cranberries apple pie

pumpkin pie

family

wishbone




WORD SCRAMBLE

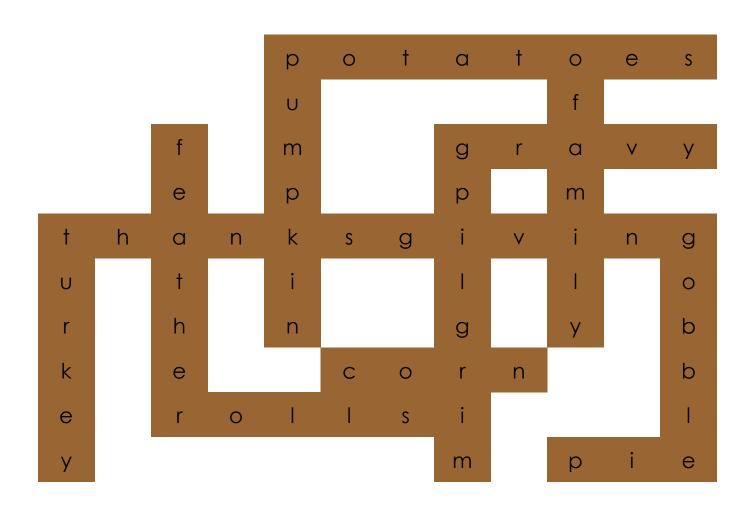
Unscramble the letters to find the Thanksgiving words.

erktyu	nreidn
miplirg	lboegb
fgusitfn	nocr
mikpupn	plape iep
erncrsriabe	
kpupnmi epi	
ayflim	
hobweisn	

©2018 homeschoolcreations.net



THANKSGIVING WORD FIND




WORD FIND


Find all of the words in the puzzle below.

С	I	р	r	р	0	†	а	†	0	е	S
†	h	а	n	U	b	b	0	р	f	i	r
У	r	f	а	m	S	g	g	r	а	٧	У
٧	0	е	I	р	g	r	р	b	m	0	е
†	h	а	n	k	S	g	i	٧	i	n	g
U	е	t	I	i	g	†	I	р	I	m	0
r	r	h	р	n	S	р	g	m	У	I	b
k	I	е	У	m	С	0	r	n	b	f	b
е	m	r	0	1	I	S	i	I	У	g	I
У	h	n	р	У	0	†	m	е	р	i	е

turkey
gobble
Thanksgiving
Pilgrim
feather
corn


rolls
family
pumpkin
gravy
pie
potatoes



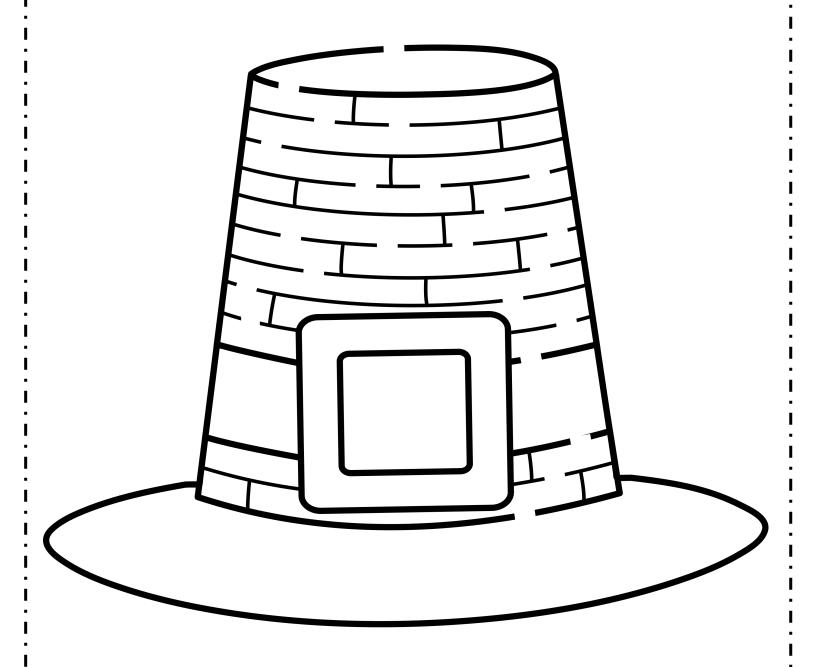


THANKSGIVING MAZES


PUMPKIN PIE MAZE



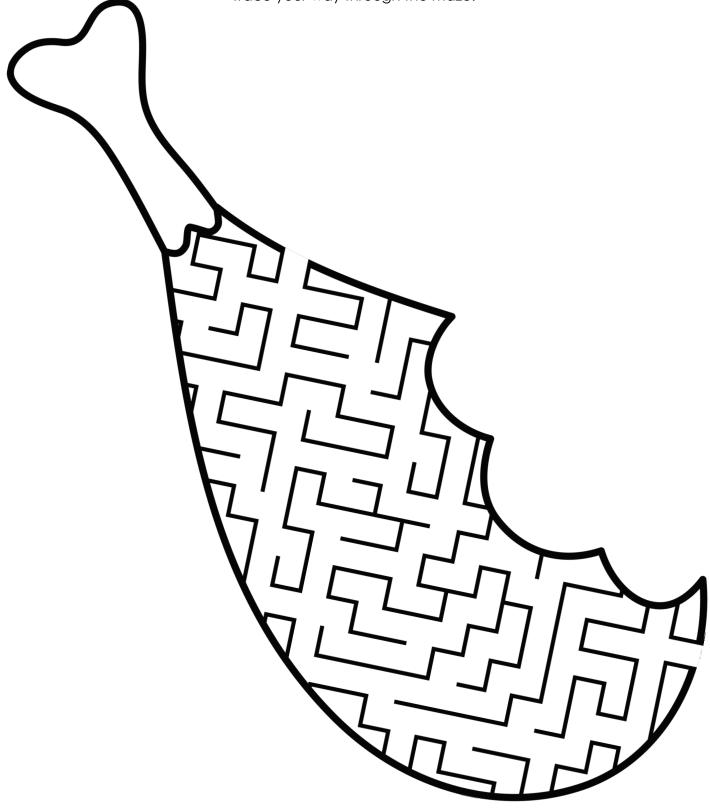
PILGRIM HAT MAZE



TURKEY MAZE




DRUMSTICK MAZE





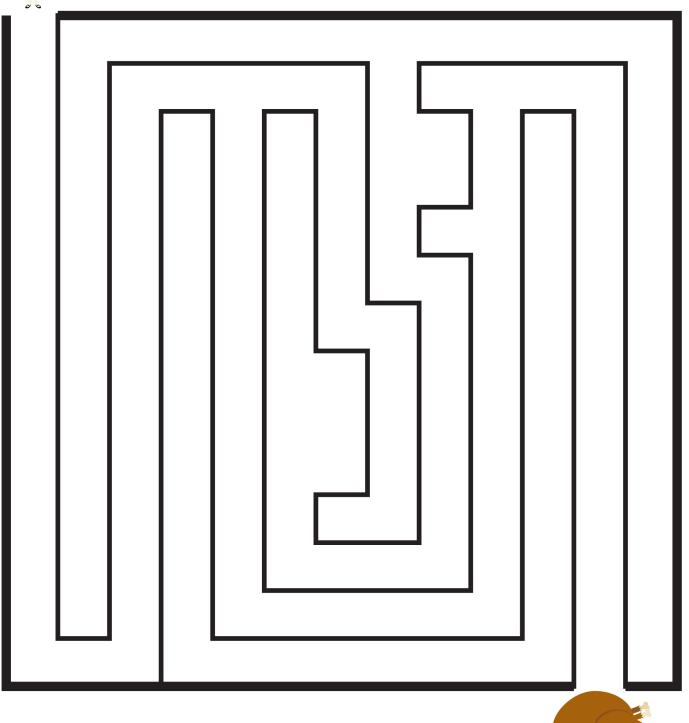
Help the Pilgrim catch the turkey.






GET TO DINNER!

Don't miss Thanksgiving dinner - get there soon.







SUDOKU PUZZLES

Directions:

- 1. Each blank spot on the Sudoku puzzle needs to be filled with one of the four puzzles. Every row on the puzzle board should contain each of the four pictures. Each of the columns should also have one of the pictures. Each of the four squares will also have each one of the pictures.
- 2. Try to figure out which pictures are missing from the board. Work within the squares to see what image should be placed, or you can work on individual rows {horizontally or vertically} as well. Remember that no picture will be in a square twice or in a horizontal or vertical row twice.
- 3. Have fun solving!
- 4. Solution are located on a single page for those who need a little help.:)



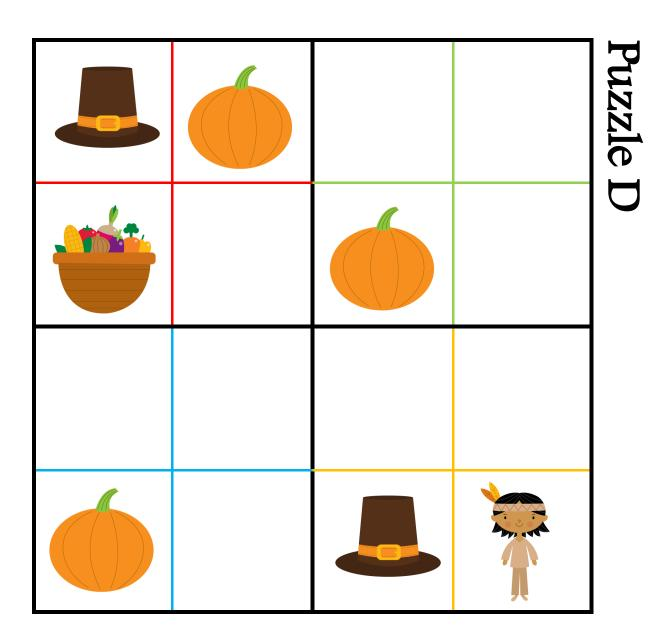







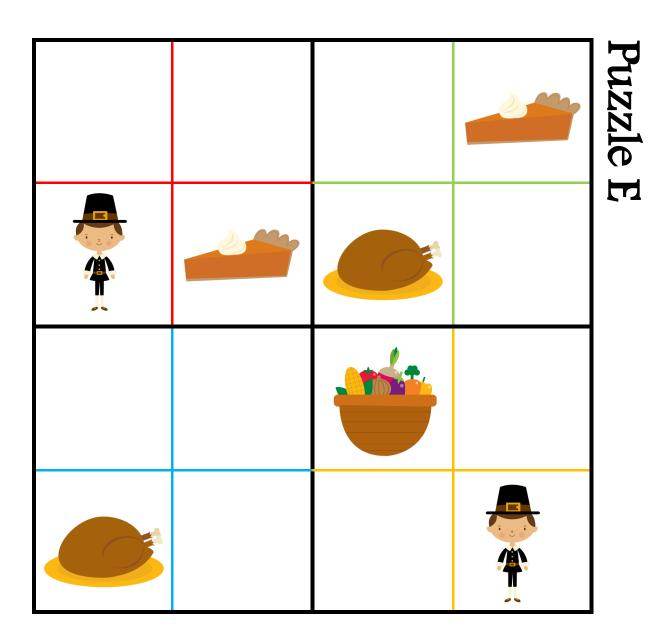






















Sudoku Solutions

