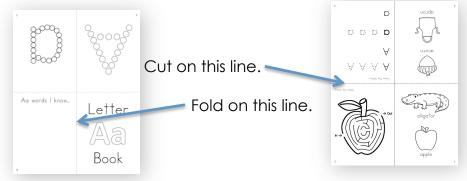


Alphabet Booklets – K to O

In this mini packet, you will find alphabet booklets for the entire alphabet. These booklets print double-sided. Once printed, cut along the dotted line. Stack the papers (pages are numbered) and fold in half to create a mini booklet. **Borderless printing is recommend** (an option in printer settings).



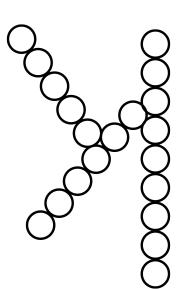
Page descriptions for each letter:

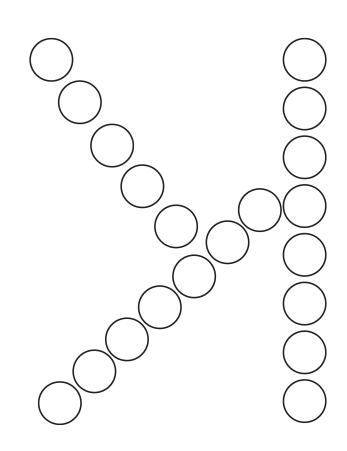
1. Cover; 2. Finish the Maze; 3. Trace the Letters; 4. Do-a-Dot uppercase; 5. Do-a-Dot Lowercase; 6. Color the Picture Words; 7. Color the Picture Words; 8. Words I Know

© November 2016, www.HomeschoolCreations.net. All rights reserved by author. Permission to copy granted for single classroom or homeschool use only. Electronic distribution limited to single classroom or homeschool use only.

If you would like to share, please link to my blog post or website, NOT directly to the PDF file.

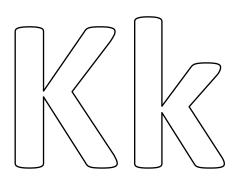
Clip Art Credit: Picture Mazes and Phonics Clip Art © Designs by Ramona & Alphabet Worksheet Help / Lowercase Alphabet Worksheet Help © Hidesys Clip Art via Teachers Pay Teachers / Little Red's ABCs © Little Red's Clip Art via Teachers Pay Teachers





Kk words I know...

Letter



기 기 -

Finish the maze.

 $\ln \rightarrow$



ki†e

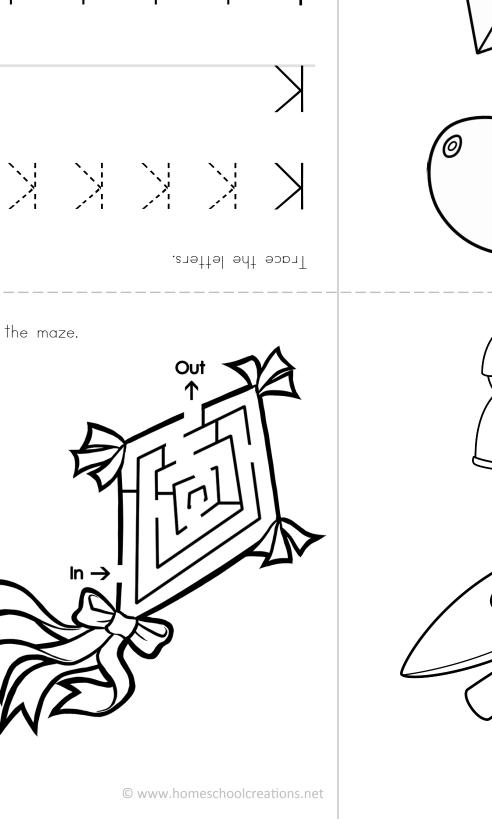
!W!>

kettle

kayak

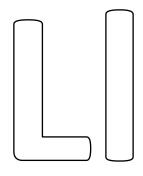
6

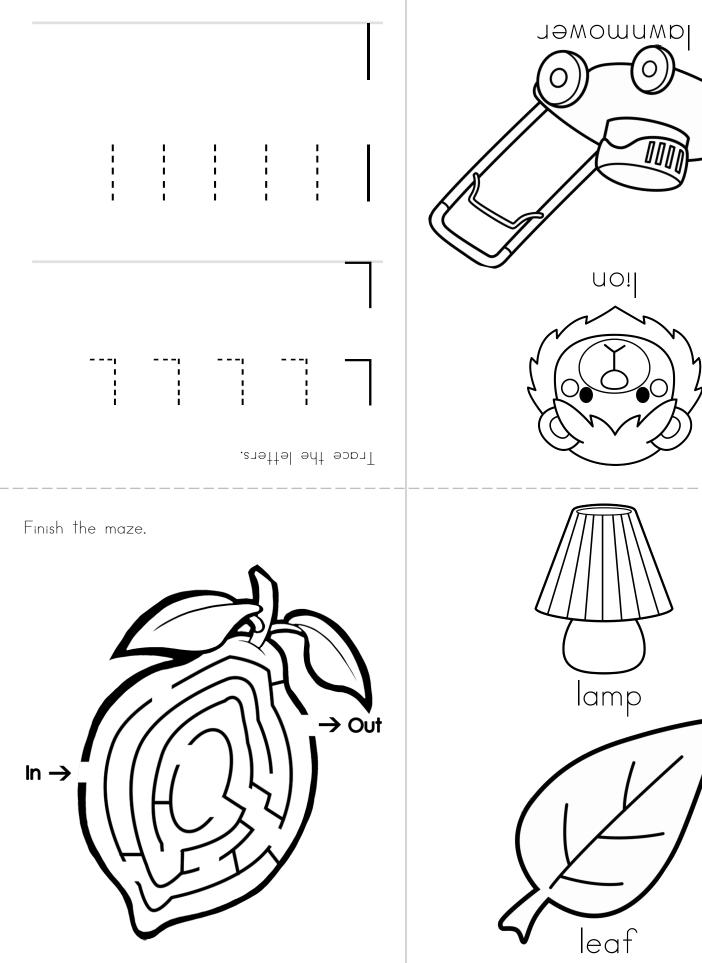
P •

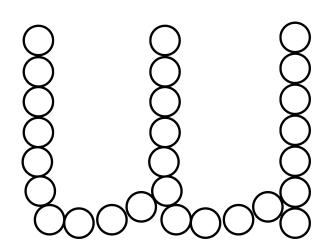


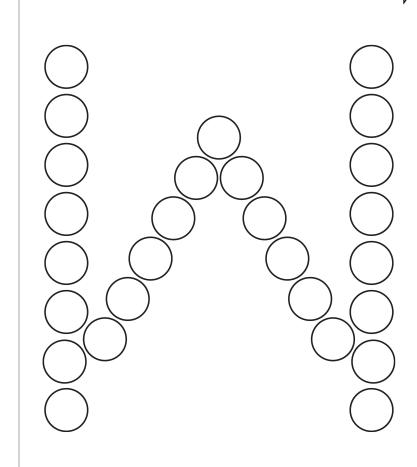
Ll words I know...

Letter









Mm words I know...


Letter MAMM Book

mailbox

əsnow

map

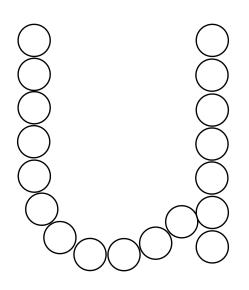
mitten

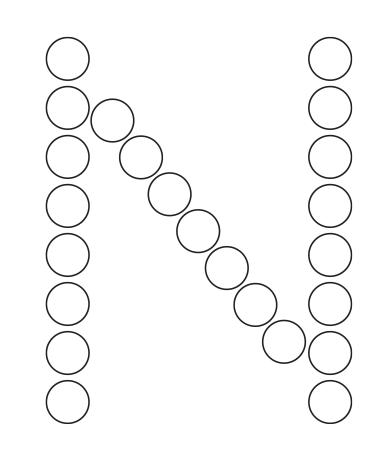


Finish the maze.











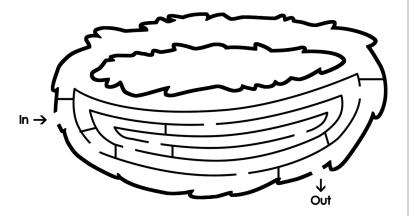
Nn words I know...


Letter





Finish the maze.







newspaper

sınu

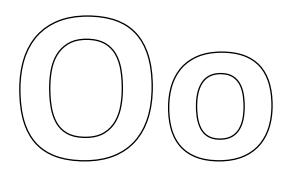
noodles

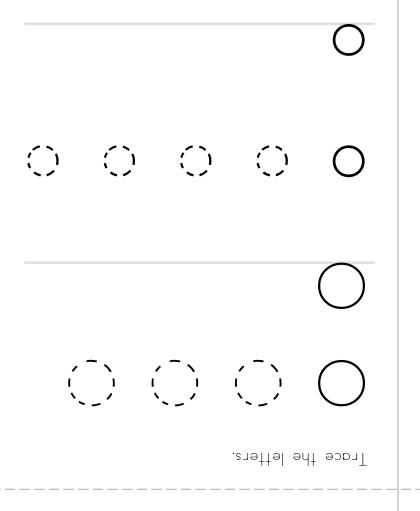




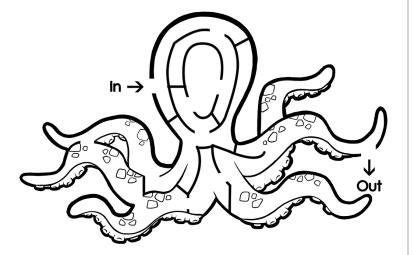
Oo words I know...

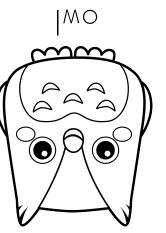
Letter







Finish the maze.

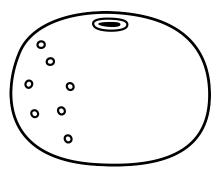




U∂∧O







orange

9